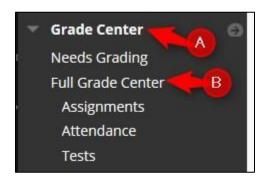
Grade By Question

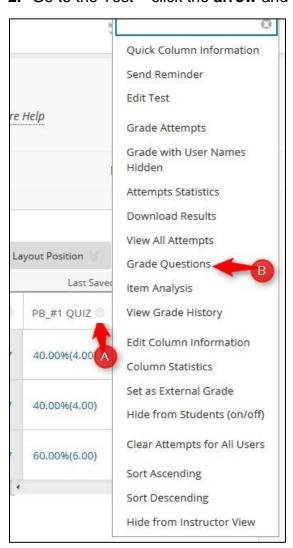
You can grade by question. This is helpful when grading fill-in-the-blank, short answer, and essay questions.

Directions:

1. Go to the Full Grade Center - Click Grade Center and the Full Grade Center

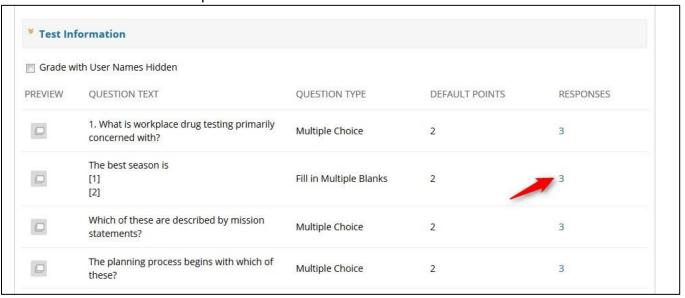


2. Go to the Test – click the arrow and then Grade Questions





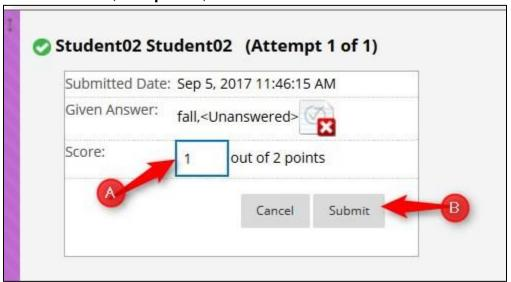
3. Click the number in the Responses column.



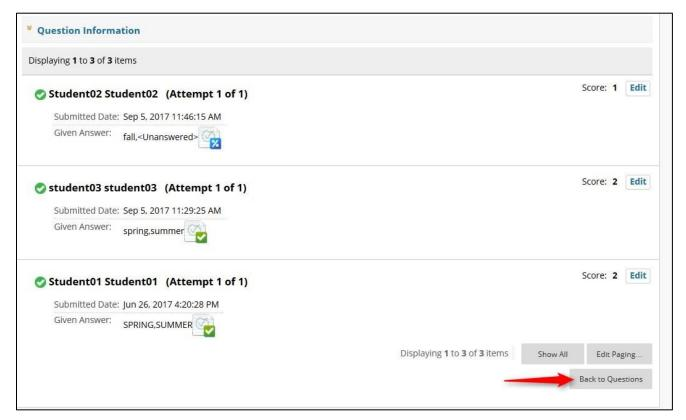
4. Click **Edit** to grade the student's responses.



5. Click the Score, add points, and then click Submit



6. When you are done, click Back to Questions





7. Click Ok to return to the Full Grade Center

